

## SURFACE-MOUNTED LUMINAIRE



Article number: 21600023

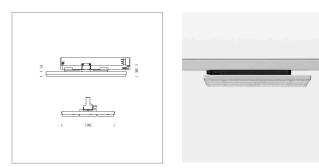
## LIGHT TECHNOLOGY

LED	SMD
Light colour	835
Luminous flux	5530 lm
System power	38 W
Luminaire Efficiency	146 lm/W
Reflector	MediumFlood
Beam angle	30°
Controller	On/Off

## LUMINAIRE

Rotation angle	
Weight	
Protection rating . class	
Luminaire colour	

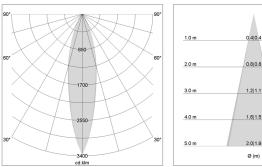
300° 1.16 kg IP 20. II silver




Surface-mounted luminaire with LED, rated life of the LED L90/B50 50000 h (tambient 25°C), colour rendering index CRI > 80, chromaticity tolerance 3 SDCM (initial), wide, homogeneous light distribution pattern 30°, TIR-lens made of PMMA, luminaire housing sheet steel, powder-coated, silver, locking mechanism to aligned in 15° steps, rotation angle 300°, In-Track-Adapter, On/Off, 220-240 V~ / 50-60 Hz, max. 27 luminaires per circuit (B16A fuse)

In-Track-Adapter 220-240 V~ / 50-60 Hz

Note: All data are typical values. System features may change with product improvements due to technical advances. Errors excepted.



X



CE

18704

4676

2078

1169

748

E0(0°) [lx]